

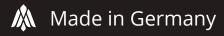
SMART track

Customizable in every detail

For wood and glass doors Up to 176 lb (80 kg)

Optional Soft-close, push-to-open or synchro drive


Aluminum valances to clip on the track profile





The SMARTtrack pocket door track simplifies installation with its user-friendly features.

Versatile and adaptable, it easily converts to a wall-mounted system, catering to different spatial needs. Maintenance is streamlined with a milled inspection opening for easy access. Compatible with a range of door dimensions, SMARTtrack defines flexibility in space management.




Features

- · Available for up to 176 lb (80 kg) wood and glass doors
- · Optional Soft-close, push-to-open or synchro drive
- · Track connector for bi-parting sliding doors
- Optional recessed hardware for wood doors and glass clamps with valance for more clearance height
- · Optional wall mounting profile
- · Aluminium valances to clip on the track profile

Advantages

- · Modern design
- Quick and easy door installation and adjustment after track/wall installation
- Exchange components without opening the finished wall
- Due to the wheel sets there is only minimal friction and smooth movement is guaranteed
- The SMARTtrack can be customized in every detail to individual needs. Even when installed!
- · Outstanding sliding properties



Recessed wood door mount

- Once routed into the door, it enables you to install or remove the door while the wall is closed
- · Up to 176 lb (80 kg) door weight
- · Easy leveling of the door



Synchro for wood doors

- Both doors can open and close simultaneously using a cable
- For two wood doors up to 176 lb (80 kg) per door panel
- · Comfortable operation with one hand